# FEZ1 (H-130): sc-98256



The Power to Question

### **BACKGROUND**

Frequent loss of heterozygosity (LOH) at human chromosome 8p21.3 is associated with various tumors including prostate and breast cancer. The 8p22-p21 region contains the FEZ1 gene, which is altered in tumors of the esophagus, prostate and breast. The FEZ1 protein (also known as leucine zipper putative tumor suppressor or LZTS1) contains a DNA-binding leucine zipper motif. FEZ1 is expressed in normal breast and prostate, but alterations in FEZ1 expression result in abnormal cell growth. The absence of FEZ1 expression is characteristic of breast and prostate cancer cell lines as well as primary breast and prostate tumors. This absence of FEZ1 may be due to several factors, including mutations in the FEZ1 gene or hypermethylation of the CpG island flanking the FEZ1 promoter region. FEZ1 acts as a negative regulator of cell growth. During cell-cycle progression, FEZ1 localizes to microtubule components and is hyperphosphorylated by cAMP-dependent kinase.

### **REFERENCES**

- Macoska, J.A., et al. 1995. Evidence for three tumor suppressor gene loci on chromosome 8p in human prostate cancer. Cancer Res. 55: 5390-5395.
- Kagan, J., et al. 1995. Homozygous deletions at 8p22 and 8p21 in prostate cancer implicate these regions as the sites for candidate tumor suppressor genes. Oncogene 11: 2121-2126.
- 3. Anbazhagan, R., et al. 1998. Allelic loss of chromosomal arm 8p in breast cancer progression. Am. J. Pathol. 152: 815-819.
- 4. Ishii, H., et al. 1999. The FEZ1 gene at chromosome 8p22 encodes a leucine-zipper protein, and its expression is altered in multiple human tumors. Proc. Natl. Acad. Sci. USA 96: 3928-3933.
- Ishii, H., et al. 2001. FEZ1/LZTS1 gene at 8p22 suppresses cancer cell growth and regulates mitosis. Proc. Natl. Acad. Sci. USA 98: 10374-10379.
- Vecchione, A., et al. 2001. FEZ1/LZTS1 alterations in gastric carcinoma. Clin. Cancer Res. 7: 1546-1552.

### CHROMOSOMAL LOCATION

Genetic locus: LZTS1 (human) mapping to 8p21.3; Lzts1 (mouse) mapping to 8 B3.3.

## SOURCE

FEZ1 (H-130) is a rabbit polyclonal antibody raised against amino acids 191-320 mapping within an internal region of FEZ1 of human origin.

#### **PRODUCT**

Each vial contains 200  $\mu g$  lgG in 1.0 ml of PBS with < 0.1% sodium azide and 0.1% gelatin.

#### **STORAGE**

Store at 4° C, \*\*DO NOT FREEZE\*\*. Stable for one year from the date of shipment. Non-hazardous. No MSDS required.

## **RESEARCH USE**

For research use only, not for use in diagnostic procedures.

#### **APPLICATIONS**

FEZ1 (H-130) is recommended for detection of FEZ1 of mouse, rat and human origin by Western Blotting (starting dilution 1:200, dilution range 1:100-1:1000), immunoprecipitation [1-2 μg per 100-500 μg of total protein (1 ml of cell lysate)], immunofluorescence (starting dilution 1:50, dilution range 1:50-1:500), immunohistochemistry (including paraffin-embedded sections) (starting dilution 1:50, dilution range 1:50-1:500) and solid phase ELISA (starting dilution 1:30, dilution range 1:30-1:3000).

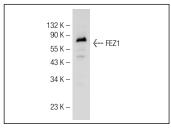
FEZ1 (H-130) is also recommended for detection of FEZ1 in additional species, including canine.

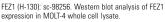
Suitable for use as control antibody for FEZ1 siRNA (h): sc-37410, FEZ1 siRNA (m): sc-145161, FEZ1 shRNA Plasmid (h): sc-37410-SH, FEZ1 shRNA Plasmid (m): sc-145161-SH, FEZ1 shRNA (h) Lentiviral Particles: sc-37410-V and FEZ1 shRNA (m) Lentiviral Particles: sc-145161-V.

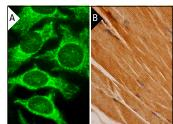
Molecular Weight of FEZ1: 67 kDa.

Positive Controls: DU 145 cell lysate: sc-2268, LNCaP cell lysate: sc-2231 or MOLT-4 cell lysate: sc-2233.

#### DATA







FEZ1 (H-130): sc-98256. Immunofluorescence staining of methanol-fixed HeLa cells showing cytoplasmic localization (A). Immunoperoxidase staining of formalin fixed, paraffin-embedded human skeletal muscle tissue showing cytoplasmic staining of myocytes (B).

## **PROTOCOLS**

See our web site at www.scbt.com or our catalog for detailed protocols and support products.



Try **FEZ1 (E-12):** sc-393768 or **FEZ1 (F-12):** sc-376198, our highly recommended monoclonal alternatives to FEZ1 (H-130).

Santa Cruz Biotechnology, Inc. 1.800.457.3801 831.457.3800 fax 831.457.3801 Europe +00800 4573 8000 49 6221 4503 0 www.scbt.com