human salivary gland extract: sc-363762



The Boures to Overation

BACKGROUND

Santa Cruz Biotechnology, Inc. offers a range of mammalian organ tissue protein extracts for use in combination with research antibodies as Western blotting controls. Human (Homo sapiens), mouse (Mus musculus), and rat (Rattus norvegicus) whole tissue extracts are derived from normal, healthy, and non-diseased tissue specimens. Mouse and rat animals are maintained under controlled conditions, and determined in good health by DVM. Human cadaver tissue via patient consent, are with infectious disease and serological testing. Whole tissue extraction preparation methodology (RIPA Lysis Buffer System (sc-24948)) ensures both protein integrity, and lot-to-lot reproducibility. Tissue extracts are tested by western blotting in order to ensure, that each preparation contains a consistent concentration and assortment of proteins.

SOURCE

human salivary gland extract is derived from normal, healthy human salivary gland tissue. The human salivary gland is negative for human HIV, hepatitis B and hepatitis \mathbb{C} .

PRODUCT

Each vial contains 500 μg protein in 200 μl of an SDS-PAGE Western Blotting buffer, which consists of 100 μl RIPA Lysis Buffer (sc-24948) and 100 μl Electrophoresis Sample Buffer, 2X (sc-24945).

APPLICATIONS

human salivary gland extract is provided as a Western Blotting positive control. Recommended use is 50 μ g (20 μ l) per lane. Tissue extract vial should be placed at 95° C for 3-5 minutes once prior to use.

PREPARATION METHOD

Frozen tissues are reduced to a granular powder using a mechanical tissue grinder. Tissues are then suspended in a lysis solution (RIPA Lysis Buffer System (sc-24948)), and undergo sonication. Insoluble cellular debris removal is performed by centrifugation. The tissue extraction is adjusted to contain 500 μg of total cellular protein in 100 μl before adding an equal 100 μl volume of Electrophoresis Sample Buffer, 2X (sc-24945). Final concentration of product is 500 μg total protein in a final volume of 200 μl .

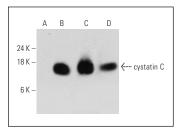
STORAGE

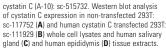
Store at -20° C, avoid repeated freeze/thaw cycles. Stable for one year from the date of shipment. Non-hazardous. No MSDS required.

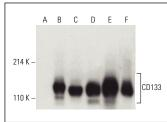
RESEARCH USE

For research use only, not for use in diagnostic procedures.

DATA







CD133 (E-11): sc-365537. Western blot analysis of CD133 expression in non-transfected 2931: sc-117752 (A), human CD133 transfected 2931: sc-175470 (B), Y79 (C), NTERA-2 cl.D1 (D) and Caco-2 (E) whole cell lysates and human salivary gland tissue extract (F). Detection reagent used: m-IgG; BP-HRP: sc-525408.

PROTOCOLS

See our web site at www.scbt.com or our catalog for detailed protocols and support products.

Santa Cruz Biotechnology, Inc. 1.800.457.3801 831.457.3801 fax 831.457.3801 Europe +00800 4573 8000 49 6221 4503 0 www.scbt.com